pottery barn kids

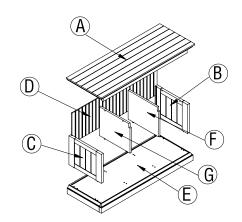
THOMAS TOWER BENCH

PRE-ASSEMBLY:

- Remove all parts and hardware from box and lay out on a carpeted or scratch-free work surface (The shipping box provides and ideal work surface), as this will avoid damaging any parts during assembly.
 Do not dispose of any contents until assembly is completed to avoid accidentally discarding small parts or hardware.
- Two people are recommended for ease of assembly.
- Use the parts and hardware lists to identify and separate each of the pieces included prior to starting assembly.
- The illustrations provided allow for easier assembly when used in conjunction with the assembly instructions.
- Note: DO not fully tighten all bolts until all parts are in place. Failure to follow these instructions may
 cause the bolts to misalign during assembly.
- If using power tools to aid in assembly please use caution. Power tools can damage hardware of split wood.

PARTS INCLUDED:

- (A) Top panel 1pc
- (B) Right side panel 1pc
- (C) Left side panel 1pc
- (D) Back panel 1pc
- (E) Bottom panel 1pc
- (F) Right divider 1pc
- (G) Left divider 1pc



HARDWARE ENCLOSED:

- (H) Allen Key 1pc
- (I) Long bolt 1/4"x50x15mm 4pcs
- (J) Short bolt 1/4"x32x15mm 12pcs



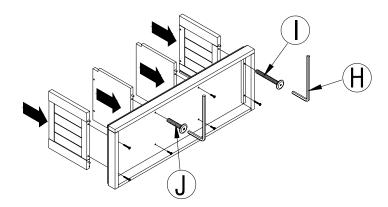
TOOLS REQUIRED:

Phillips head screwdriver (not included)

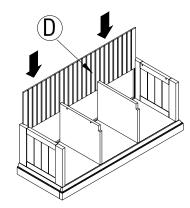


ASSEMBLY INSTRUCTIONS:

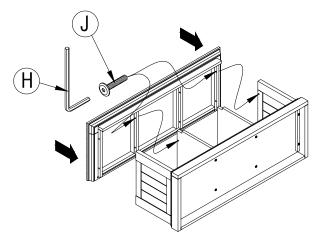
- 1. Lay the Bottom panel (E) down as shown in the illustration below.
- 2. Attach Right side panel (B) and Left side panel (C) to Bottom panel (E) using Long bolt 1/4"x50x15mm (I) and Allen key (H).
- 3. Attach the Right divider (F) and Left divider (G) to Bottom panel (E) using Short bolt 1/4"x32x15mm (J) and Allen key (H).



4. Insert the Back panel (D) as shown.



5. Attach the Top panel (A) to the side panel and dividers using Short bolt 1/4"x32x15mm (J) and Allen key (H).



CARE INSTRUCTIONS:

- Dust often using a clean, soft, dry lint-free cloth.
- Blot spills immediately, and wipe with a clean, damp, cloth.
- We do not recommend the use of chemical cleansers, abrasives, or furniture polish on our lacquered finish.

Thank you for your purchase stores | catalog | www.potterybarnkids.com

USA 1.800.290.8181